
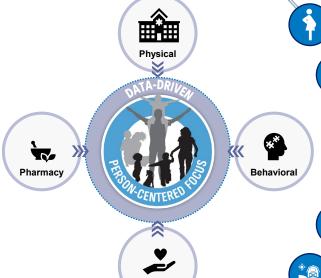
## Anthem Nevada Population Health Strategy



Presentation to Division of Health Care Financing and Policy March 9, 2023



### **Anthem's Whole Health approach aims to improve** health outcomes and advance health equity



Social



Maternal and Child Health. Eliminating health disparities, improving birth outcomes, and improving the health of women and children across Nevada.



Chronic Disease Management. Helping Members reduce the risk of and manage chronic conditions



Access to Behavioral Health. Improving Member access to mental health and substance use disorder (SUD) services.



**Social Determinants of Health**. Addressing SDOH needs, in five key areas: healthcare, education, social, economic stability, and neighborhood.



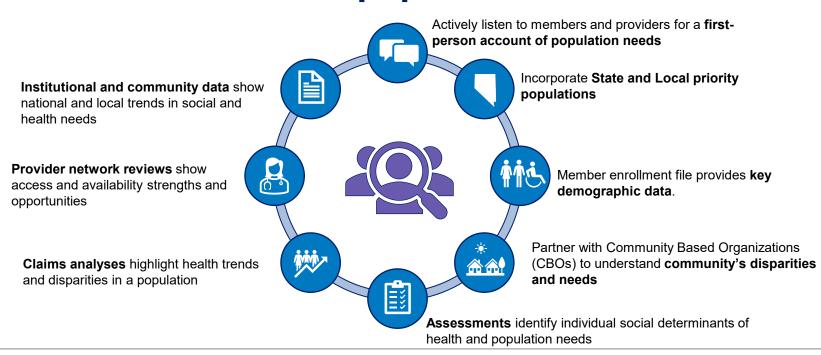
Prevention and Vaccination. Promote healthy habits, preventative screenings/visits, and increase vaccination rates across all communities



Rural Health and Network. Increase access to care and address disparities in rural populations.

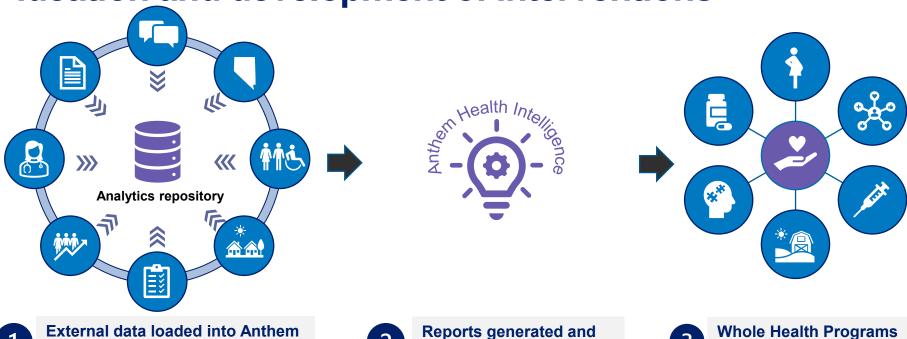
We serve people across their entire health journey and address their full range of needs with an integrated whole-health approach.

# Anthem uses both quantitative and qualitative data to assess our member population



**Developed** 

Our analytics repository and dashboards drive our ideation and development of interventions



**Dashboards** created

analytics repository

# We identify various types of high- or emerging-risk populations from Anthem Health Intelligence





### **Individual Level**

- · Care Management risk stratification
- Focused, person-centered, and culturally competent member outreach

### **EXAMPLE**

Black/African American child with gaps in well-child visits who lives in zip code 89106





### Community Level

- Community-Based Organization (CBO) support
- · Neighborhood initiatives
- Provider Partnerships

#### **EXAMPLE**

Black/African American children with gaps in well-child visits





### State/County Level

- Collaboration and coordination with facilities, agencies, and social services at the county level
- Value-added services and incentives

#### **EXAMPLE**

Children with gaps in well-child visits

Anthem Health Intelligence informs, develops and assesses our Whole Health Strategies at the Individual Level, Community Level, or State/County Level.

## Anthem's interventions are tailored to meet our members' individual needs

EXAMPLE Anthem's Approach to Identify and Address SDOH Needs

| Control | Co



Anthem offers a vast selection of value-added services and interventions to address the needs of our members

# Anthem recognizes local, community-based solutions are critical to advance health equity

Anthem partnered with over 115 local community organizations in 2022



**Improving Maternal Health** 



**Justice-involved Community Re-entry** 



**Encouraging Food as Medicine** 



**Support for Chronic Conditions** 



**Reducing Substance Use Disorder** 



**Pathways to Stable Housing** 

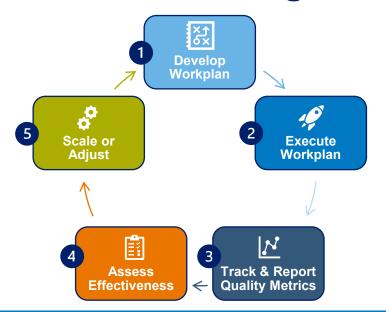


"YOU make a significant difference in the lives of our neighbors struggling to make ends meet."

Nicole Lamboley, President & CEO



# Progress towards Whole Health intervention goals are reviewed and tracked throughout the year





Whole Health Director creates annual program evaluation for Steering Committee and State

Program evaluation and continuous quality improvement are integral components of our Whole Health Model

# Anthem's Whole Health approach drives better outcomes and advances health equity



 We take a holistic view that considers not just traditional physical factors, but behavioral and social factors, too.



We place **people at the center of everything** we do, accelerating progress toward a simpler healthcare experience.



 We take a personalized and intentional approach to ensure that people can receive individualized care.



Using empathy and humility, we put our **vast data** and **proprietary digital platform** to work, generating personalized, actionable insights.



• Building partnerships and creating connections to **strengthen communities** is foundational to how we approach whole health. <u>Healthier communities lead to healthier people</u>.



When we consider the whole person and the factors that influence their health, we can make lasting positive change.

### Thank You!

**Brooke Greenlee**, Whole Health Director, NV Medicaid Brooke.Greenlee@anthem.com